Plastic + Polymers

Technical Data Sheet



1 Description

Nanoman Plastic + Polymers is a clear, nanotechnology enabled coating engineered specifically for all types of plastic and polymer surfaces including Acrylic, Perspex and Synthetics. The coating forms an invisible, long lasting bond with the surface to repel water and prevent stains and the build-up of dirt and other contaminants.

Nanoman Plastic + Polymers is designed to reduce cleaning times (by up to 90%) and the use of most household and commercial chemical cleaners. A quick wipe down with a damp cloth is all that is needed to keep coated surfaces clean. The coating creates a thin invisible barrier that prevents dirt and other foreign matter adhering to the surface. Most dirt along with water is effectively rejected from the surface immediately, which means cleaning intervals are prolonged and the cleaning of the plastic surface becomes much easier and less time consuming.

When used outside, coated materials become largely self-cleaning (compared to uncoated materials) as rain washes away the dirt, dust and other contaminants that have been unable to adhere to these surfaces. most contaminants are simply picked up by water (rain or manual spraying) and roll off the surface. Stubborn contaminants can be removed with water in most cases. The coating is completely UV Stable and cannot peel, flake, crake or discolour at any time. It is abrasion resistant and will help surfaces from etching and the effects of weathering.

When used surfaces that are moving, such as motor cycle visors and plastic windshields the additional air pressure drives moisture and rain off the protected giving greater visibility.

Applying Nanoman Plastic + Polymers is a simple spray and wipe process. The coating can be applied to new as well as established surfaces and re-applied as necessary as the effects of the coating start to diminish.

The coating creates an easy to clean surface and negates the need for repeated cleaning and the use of chemical cleaning agents.

2 Features and Benefits

- Protection for all plastic and polymer surfaces
- Repels water and prevents the build-up of dirt and other contaminants.
- Strong non-stick properties
- Easy to apply.
- Reduces cleaning time and the use of chemical cleaners.
- Excellent easy-clean effect on external surfaces
- Protects against etching and surface degradation
- Certified Food safe
- Invisible to the human eye (coating thickness: 100-150 nm)
- UV-stable, very resistant to abrasion

Nanotech Products Pty Ltd, Unit 3, 40 Ricketts Rd, Mount Waverley VIC 3149 Phone: 1300 696 266 info@nanoman.com.au | http://www.nanoman.com.au Copy

Application 3

- Plastic and acrylic surfaces.
- Skylights
- Plastic or acrylic awning and verandas
- Motor cycle helmet and protective visors. •
- Security and roadside camera •
- Synthetic windshields •
- Plastic surfaces in sanitary areas
- Shower cubicles made from synthetic material •
- Plastic bench tops •
- Outdoor plastic furniture •
- **Kitchen cabinets**
- Plastic racking
- Protection of external plastic surfaces •
- Playground equipment

Surface Preparation 4

The most important step in the application process is preparing the surface. To ensure the coatings maximum performance the surface must be completely clean, dry and free of all grease, dirt, oils, scale residue and other contaminants prior to application.

We recommend the use of Nanoman Pre Cleaner to remove grease, dirt and other staining. However if the surface is particularly stained, a stronger cleaner may be required prior to the use of the precleaner.

Nanoman Pre Cleaner should be used as a final step to rid the surface of any residues and will also evaporate any moisture from the surface to ensure it is completely dry prior to application. Do not use abrasive cloths to clean plastic or polymers, particularly see through surfaces as this may result in damage or scaring to the surface.

To ensure maximum performance, it is important that the surface is completely clean, dry and free from dust and grease prior to application.

Directions for Use 5

Ensure surface has been prepared properly and is clean and dry. We recommend using Nanoman Pre-Cleaner to properly prepare the surface prior to applying the Nanoman Plastic + Polymer. Ensure the temperature is between 5°C and 35°C with 90% relative humidity or less When applying outside, avoid windy conditions if possible and do not apply in wet conditions or when there is a likelihood of rain.

Shake the container before use and re-shake every 15-20 minutes to ensure the nano particles are fully suspended.

Apply the coating via spray to the plastic surface. Then, using a lint free clean cloth, wipe into the surface using circular motions or a figure eight pattern to ensure total coverage of the surface. Let dry for 2-5

Page 2 of 6



Nanoman Technical Data Sheet

1 Plastic + Polymers

minutes (depending on temperature) then buff any slight hazing out using a clean lint free micro fibre cloth. If there is any residues remaining it indicates more coating than necessary was applied and this can be removed by a being wiped down or polished (using the pre-cleaner) to remove residue.

The surface should be allowed to dry for up to one hour (longer if in high humidity).

Nanoman Plastic + Polymer is available in DIY coating kits, and is designed for use by both consumers and professional cleaners and manufacturers. You don't need to be an expert to apply the products. Comes with simple to follow instructions and it is quick and easy to apply.

Specific application instructions:

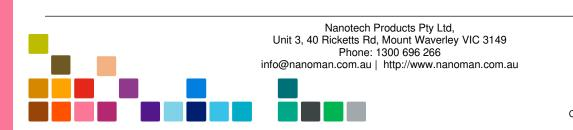
- The wearing of gloves is recommended.
- Prepare surface with Nanoman Pre Cleaner to ensure it's free clean, free of dirt and grime.
- Shake bottle before applying to a clean and dry surface.
- Avoid application in direct sunlight or to hot surfaces.
- Working in small areas from top to bottom spray the surface and using a clean lint free cloth rub in thoroughly in circular motions. Repeat until the entire area has been treated.
- Avoid applying too much coating. The recommended usage rate is 10ml/M2.
- Allow to dry/cure 60mins..
- Ensure surface stays dry and untouched during this hour.
- After drying, lightly buff the surface with a clean microfibre cloth to remove any residues.
- Protective coating will reach its optimal performance after 24hrs. Keep dry (if possible) during this period.

Cautions

- Do not use if air or surface temperature is below 40°F / 5°C or above 95°F / 35°C.
- Do not apply to external surfaces in rain or when rain is expected within 12-24 hours.
- DO NOT THIN. Shake contents thoroughly prior to use.
- For best results, apply in the shade and out of direct sunlight.
- Do not use with other waterproofing products.
- Apply in a dust-free environment to avoid surface contamination.

Working Conditions:

- The wearing of protective gloves/protective clothing/eye protection/face protection is recommended when using this product. Final choice of personal protective equipment will depend upon individual circumstances and/or according to risk assessments undertaken.
- Consult SDS for proper handling, clean-up, disposal, and use of personal protective equipment.
- Please ensure the area being treated is well ventilated.
- Avoid breathing in spray.
- Store in a sealed container and keep away from children.
- Clean equipment immediately after using.
- Protection of adjacent porous areas from overspray and runoff is recommended but not necessary for non-porous surfaces.
- Ensure any overspray be wiped off adjacent with a dry cloth as soon as possible to avoid crystallisation.



Nm[™] Plastic + Polymers Technical Data Sheet

6 Coverage

Nanoman Plastic + Polymer should be used sparingly as only 8-12ml per M2 is required.

Due to the strong bond with the surface, Nanoman Plastic + Polymer has a life span of 5+ years in ideal conditions and when applied to plastic surfaces in good condition. If used on older surfaces or in an environment that produces a lot of friction against the plastic i.e. a windy desert or seaside location, its life span will be shortened to 3-4 years. If used on visors subject to continue higher speed air flow / friction the coatings life will be substantially reduced. To maintain maximum performance we recommend monitoring the surface performance and a reapplication as necessary. To re-apply, simply follow the steps as set out previously in this document.

Surfactants in cleaning agents and strong consistent mechanical abrasion will affect the coatings life. If the performance of the coating starts to deteriorate, another application coating should be applied.

7 Cure Time

Nanoman Plastic + Polymer 30 – 60 minutes to cure during which time the surface should remain completely dry and untouched. In more humid conditions, curing time will be longer. After curing, the coated surface should be polished or wiped down with a soft cloth and if necessary use Nanoman Pre Cleaner to remove any remaining silans or residue. The surface will be at its most effective after 24 hours and should be kept dry in this time if possible.

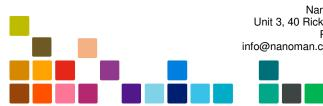
8 Physical Properties

| Look: | Transparent liquid |
|------------------------|--|
| Base: | SiO ₂ • |
| Solvent: | Ethanol |
| Rel. Density: | at 20°C: 0.822 kg/l • |
| Flashpoint: | 11°C • |
| Active Agent: | 0.5 Gew. % |
| Thinning: Ready to use | |
| Handling: Refer to SDS | |
| Application: | 8-12 ml/sqm (dependent on surface/application) |

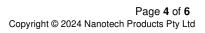
9 Packaging

Nanoman Plastic + Polymers is available in the following pack sizes:

- 125ml, 250ml, 750ml & 1L with appropriate application sprayers
- 1L, 2L, 5L, 20L



Nanotech Products Pty Ltd, Unit 3, 40 Ricketts Rd, Mount Waverley VIC 3149 Phone: 1300 696 266 info@nanoman.com.au | http://www.nanoman.com.au





10 Shelf Life and Storage

- Store in its sealed container and keep away from children.
- Unopened original containers can be stored for up to 12 months.
- Used/opened containers can be stored for approximately 6 months.
- Recommended storage and transport temperature: +5 to +25°C.
- Store out of direct sunlight and in a dry environment.

11 Safety Instructions

The instructions on the Nanoman Plastic + Polymer Safety Data Sheet must always be followed.

- The wearing of gloves is recommended.
- Please ensure the area being treated is well ventilated.
- Avoid breathing fume/gas/mist/ vapours/spray.
- Store in a sealed container and keep away from children.
- In the event of eye contact, wash out immediately with cold water. Seek medical advice if necessary.
- Do not swallow.
- Avoid applying in windy conditions.
- Wash hands after application
- Highly flammable, do not store in hot conditions or apply to hot surfaces.
- Keep ignition sources away Do not smoke
- Keep out of reach of children.

** This product contains ethanol and so appropriate care should be taken when transporting. Please refer to product SDS for further details on handling and transporting.

12 Surface Maintenance / Cleaning

With Nanoman Plastic + Polymer applied, there is no need to use expensive and environmentally unfriendly cleaners and detergents. To maintain the hydrophobic effect, simply wash with fresh water and wipe down using a soft cloth. It is recommended that you occasionally use Nanoman Pre Cleaner or a mild detergent to wipe down the treated surfaces to keep surfaces looking their best.

When used on surfaces In high use areas like kitchens and bathrooms, we recommend a rinse and wipe down after each use. For best results, use a damp cloth to remove contaminants.

The need to use harsh cleaners or toxic chemicals is no longer necessary to maintain the pristine appearance of your treated surface. When cleaning your treated surface you must not use aggressive (especially highly alkaline chemicals such as bleach) or abrasive cleaners.

For areas with exceptionally hard water, high silica levels or bore water, more regular cleaning with a microfiber cloth and an acidic cleaner will be necessary. In these areas, the nano coating may need more frequent maintenance and top up re-applications.

Do not use paper towels or abrasive cloths that are likely to scratch the surface.



m Plastic + Polymers Technical Data Sheet

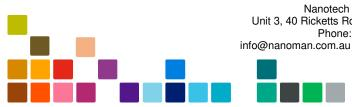
Nanoman

13 Disclaimer

The information provided in this Technical Data Sheet (TDS) including the recommendations for use and application of the product are based on our knowledge and experience of the product as at the date of this TDS. Users should satisfy themselves that it is suitable for their needs. The product can have a variety of different applications as well as differing application and working conditions in your environment that are beyond our control. As we cannot control or anticipate the conditions under which this product may be used, each user should review the information in specific context of the planned use. To the maximum extent permitted by law, Nanotech Products Pty Ltd will not be responsible for damages of any nature resulting from the use or reliance upon the information contained in this data sheet. No express or implied warranties are given other than those implies mandatory by law.

Users should always refer to the most recent issue of the Technical Data Sheet available from www.nanoman.com.au

Revised February 2024



Nanotech Products Pty Ltd, Unit 3, 40 Ricketts Rd, Mount Waverley VIC 3149 Phone: 1300 696 266 info@nanoman.com.au | http://www.nanoman.com.au

